# Land-use type changes the belowground food-web in an arid, urban ecosystem.



Karl A. Wyant, Yevgeniy Y. Marusenko, Sharon J. Hall, and John L. Sabo School of Life Sciences, Arizona State University, Tempe, AZ



#### 1. Introduction

- Arid, urban ecosystems experience high rates of landuse change including the installation of managed xeriscapes and irrigated turfgrass lawns in residential and commercial areas<sup>[1]</sup>.
- Regular use of water and fertilizers in mesic, turfgrass lawns modifies soil microbial community structure, distribution, and function, which can alter N cycling pathways in arid cities<sup>[1,2]</sup>.
- It is unclear how land-use modifications affect belowground microflora and fauna in urban areas.

## 2. Research Question and Hypothesis

- Who are the major groups of soil flora and fauna in an urban belowground ecosystem and how do populations change during the dry and monsoon seasons and across landscape type?
- We hypothesize that increased resources (water and fertilizer) in mesic lawns will lead to an increase in soil food web biomass and functional groups relative to arid systems.

### 3. Methods

- In the summer of 2011, we collected 48 soils at 10cm depth from 4 different land-use types (Fig. 1) within the Phoenix Metropolitan Area during dry and monsoon seasons<sup>[3]</sup>.
- Soils were extracted for biomass counts of the major belowground feeding groups and were analyzed using a proc GLM in SAS for seasonal and site differences<sup>[3]</sup>.

Fig. 1


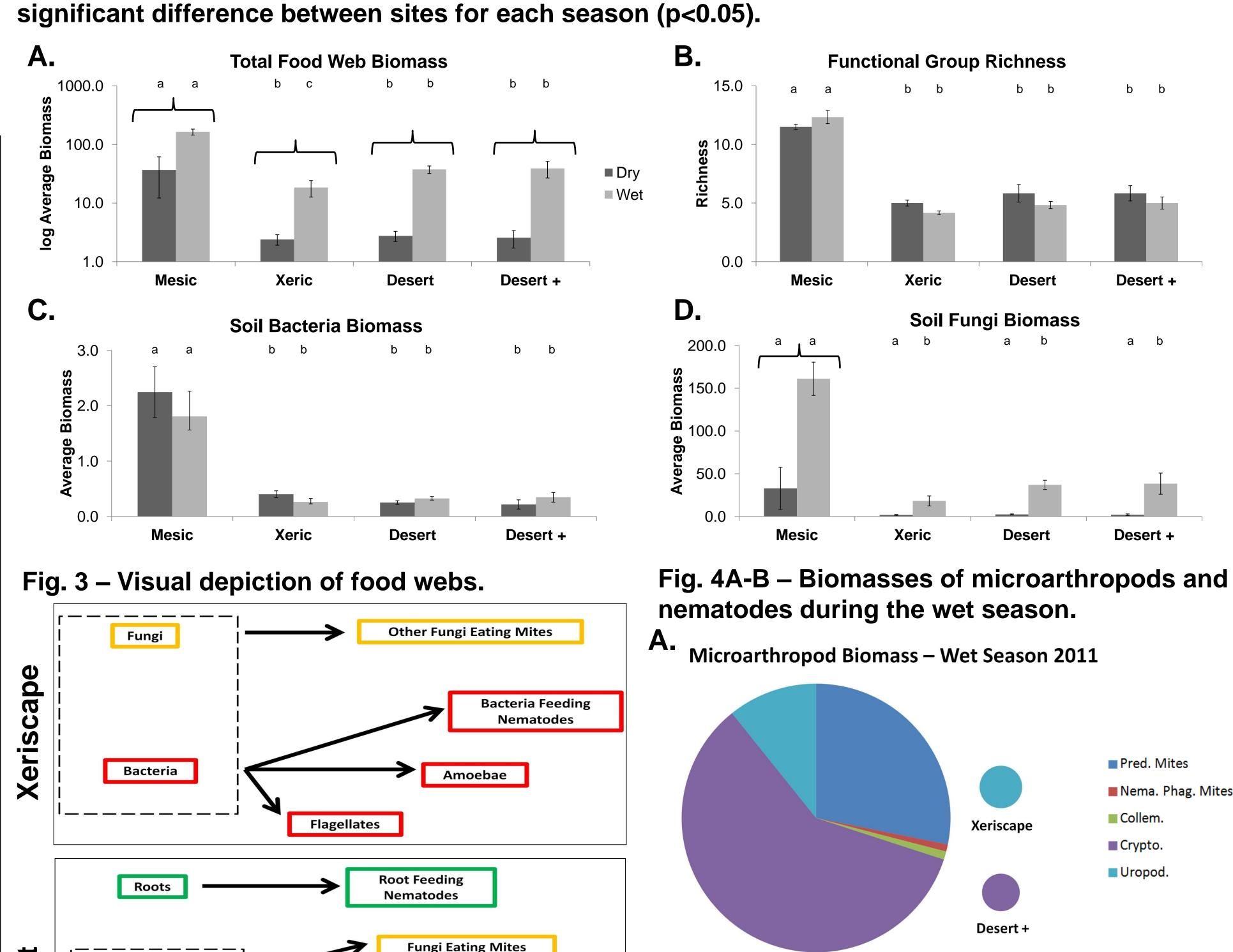


Fig. 2A-D – Brackets indicate significant seasonal difference within a site. Letters indicate a



**Fungi Eating Nematodes** 

Omni.

**Other Fungi Eating** 

Cryptostig. Mites

Other Fungi Eating

**Bacteria Feeding** 

Fungi

Bacteria

Fungi

Bacteria

Fungi

Bacteria

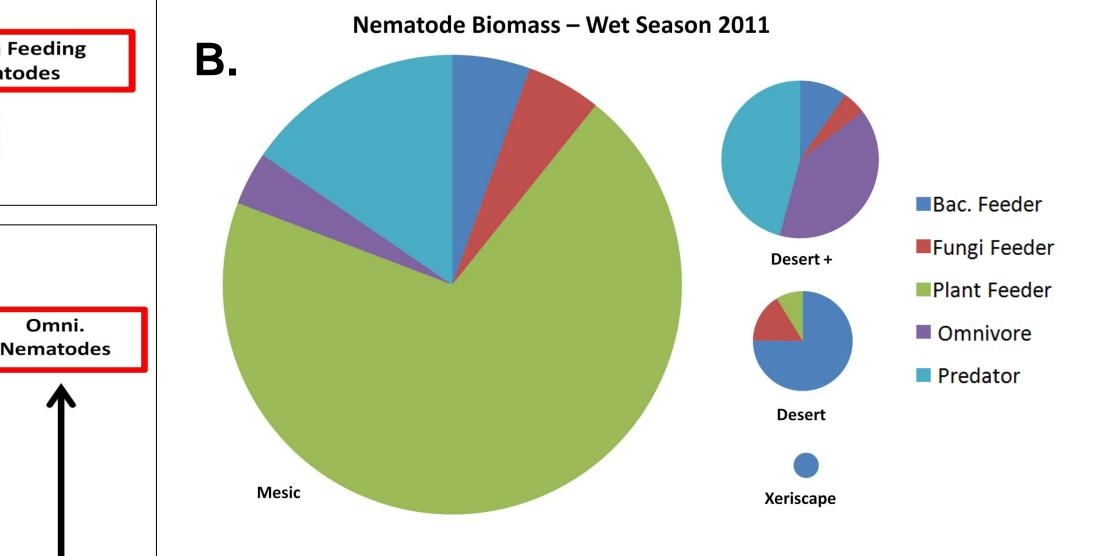
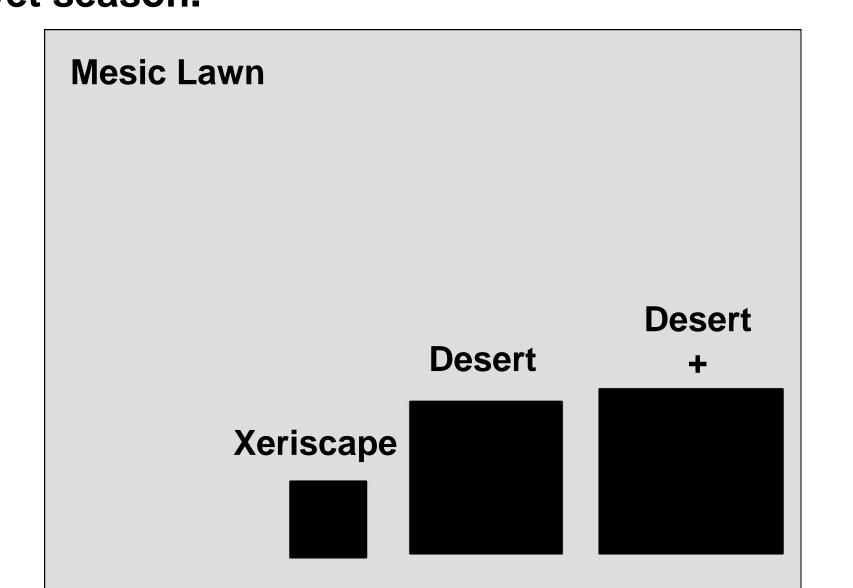


Fig. 5 – Relative sizes of each food web for the wet season.



#### 4. Results

- Fig. 2A There was a significant seasonal increase in food web biomass across all sites (p<0.05).
- •Fig. 2B The number of trophic groups were higher in the mesic sites, across both seasons, relative to the arid sites (**p<0.05**).
- •Fig. 2C Soil bacteria biomass deceased in mesic samples but increased in arid sites over the dry and wet seasons.
- •Fig. 2D Soil fungi biomass increased in all sites over the dry and wet seasons.
- •Fig 3 Visual depictions of soil food webs at each site show that mesic food webs are more complex than their arid counterparts.
- •Fig 4A Microarthropod biomass and feeding group richness was significantly greater in mesic samples than arid sites (p<0.05). Graphs are scaled to represent total biomass.
- Nematode biomass and feeding group richness was significantly greater in mesic samples than arid sites. Graphs are scaled to represent total biomass (p<0.05).

#### 5. Conclusions

- Mesic, turfgrass lawns are interesting ecosystems that have a food web similar to native grasslands<sup>[3]</sup>.
- ~ Double the number of trophic levels and ~4-8x more belowground biomass than arid systems (Fig. 5)
- NPP of Turfgrass Lawns 1,020 g m<sup>-2</sup> yr <sup>-1[4]</sup>; NPP of Sonoran Desert – 150 g m<sup>-2</sup> yr <sup>-1[5]</sup>
- Lawns represent an 'alien' landscape that supports a unique soil food web compared to arid, urban soils.

### 6. Next steps

 Aggregate and model data collected in 2011 and 2012 to help complete our understanding of the interactions between soil properties, soil food webs, microorganisms, and N cycling.

- 1. Hall, S.J., B. Ahmed, P. Ortiz, R. Davies, R.A. Sponseller, and N.B. Grimm. 2009. Ecosystems. 12:654-671.
- 2. Martin, C. 2010. CAP-LTER Poster Symposium.
- 3. Hunt, H.W., D.C. Coleman, E.R. Ingham, R.E. Ingham, E.T. Elliott, J.C. Moore, C.P.P. Reid, and C.R. Morley. 1987. Biology and Fertility of Soil. 3:57-68
- 4. Falk, J.H. 1976. Energetics of a Suburban Lawn Ecosystem. Ecology 57: 141-150.
- 5. Chapin, III, F.S., H.A. Mooney, M.C. Chapin, and P. Matson. Principles of Terrestrial Ecosystem Ecology. Springer Science, New York, New York.

#### **Acknowledgements**

This project was supported by the Arizona State University 2011 Graduate and Professional Student Association JumpStart Grant and the 2011-2012 CAP-LTER Grad Collaborative Grant. Thanks to Hall Lab members, Sabo Lab members, and Dr. Ferran Garcia-Pichel for their help. Corresponding author: K.Wyant (kawyant@asu.edu)