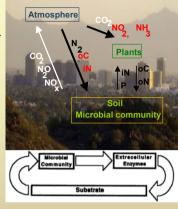
Observing Extracellular Enzyme Activity (EEA) in the Sonoran Desert

Bony Ahmed¹, Ryan A. Sponseller², Sharon J. Hall¹, Nancy B. Grimm¹

¹School of Life Sciences, Arizona State University, Tempe, AZ, ²Department of Biology, University of Alabama, Tuscaloosa, AL

Urbanization and EEA

- Decomposition of soil organic matter is carried out by microorganisms that release enzymes into the environment.
- Urbanization in Phoenix has led to major changes in landscapes, particularly by the inclusion of mesic vards.
- Furthermore, urbanization can also lead to more emission of C and N to the atmosphere. When deposited to the ecosystem, these elements may act as nutrients that can alter the production of extracellular enzymes.



Question: How does urbanization affect extracellular enzyme activity in an arid shrubland?

- HI: Introduction of new landscapes and human management of those landscapes alters EEA
- HII: Deposition of nitrogen and other indirect anthropogenic factors alter EEA.

To test human management (Hypothesis I):

· Sampled soils from mesic, urban desert remnant, and outlying desert landscapes



Spectrophotometer Fluorometer



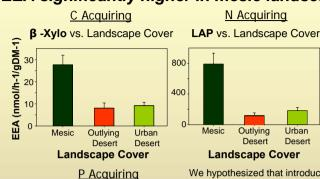
To test indirect human impact (Hypothesis II):

 Sampled soils from desert sites upwind, within (core), and downwind from the city



Enzyme Assays

Samples were taken to Albuquerque, NM to be assayed. 1 gram of fresh soil from each sample was placed in 96-well trays with standards, respective substrates and buffers. After reacting, the mixture changed color or fluoresced. Color or fluorescence was read on a spectrophotometer or fluorometer, and

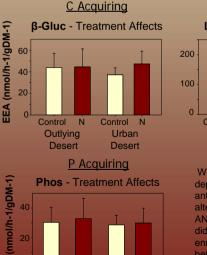


We hypothesized that introduction of new landscapes and human management would lead to alterations in EEA. Oneway ANOVA tests between mesic. outlying desert and urban desert sites found that for all enzymes there was a significance difference between activity in mesic site and desert sites, but there was no significance between the two desert sites. Shown are examples for C, N, and P-acquiring enzymes.

N deposition did not affect EEA

Urban

Desert



Control N

Phos vs. Landscape Cover

Outlying

Desert

Landscape Cover

EEA (nmol/h-1/gDM-1)

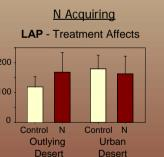
EEA

600

400

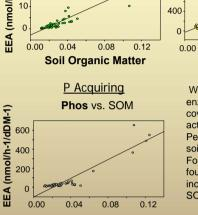
200

Mesic



We hypothesized that N deposition and other anthropogenic factors would alter EEA. 3-way and 2-way ANOVA tests found that EEA did not differ between Nenriched and controls plots, nor between urban and outlying

C Acquiring N Acquiring CBH vs. SOM LAP vs. SOM 1200 800



EEA (nmol/h-1/gDM-1)

(I-1)

/h-1

EEA (nmol

30

20

We found differences in enzyme activity with land cover. but no change in activity with N amendment. Perhaps it was because of soil organic matter (SOM). For all types of enzyme, we found that activity increased as the amount of SOM increased.

0.08

Soil Organic Matter

0.12

0.04

CAP LTER

Soil Organic Matter

Reasoning – Multiple Regressions

Enzyme	R ²	Environmental Variable
b-1,4-glucosidase (β-Gluc)	0.46	SOM, % Moisture
b-D- Xylosidase (β –Xylo)	0.63	SOM, % Moisture
Cellobiohydrolase (CBH)	0.65	SOM, % Moisture
Peroxidase	0.34	% Moisture, SOM
Phenol Oxidase	NS	NS
b-N-acetylglucosaminidase	0.66	SOM, % Moisture
Leucyl aminopeptidase (LAP)	0.51	SOM, % Moisture
Acid phosphatase (Phos)	0.94	% Moisture, SOM

As with the case of SOM, we also found that enzyme activity increased with % moisture. For peroxidase and phosphatase, % moisture was a more important factor in determining EEA. Neither factor explained variation in phonol oxidase.

Conclusion

Direct human management has much more profound effect on EEA than does N deposition, which is an indirect effect of human activity.

Acknowledgements: Funding was provided by SCERP and CAP LTER. We thank Robert Sinsabaugh and Martina Stursova for training in enzyme analysis, and Patrick Ortiz for help with sampling. Contact: Bony.Ahmed@asu.edu

EEA significantly higher in mesic landscapes

EEA directly related to SOM